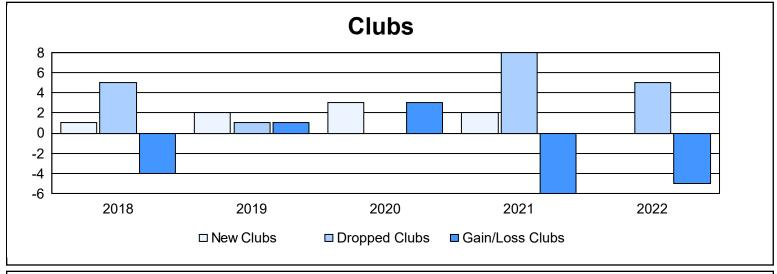
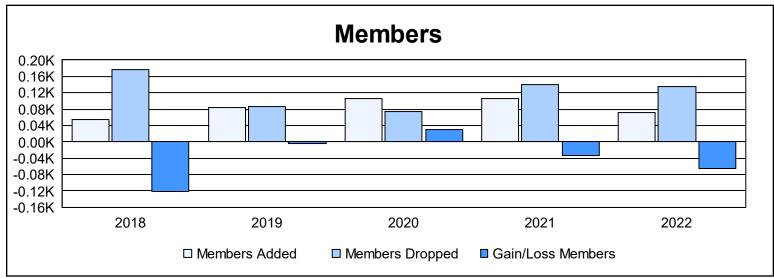
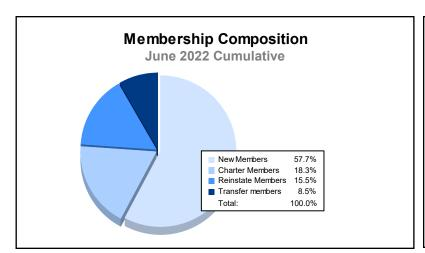
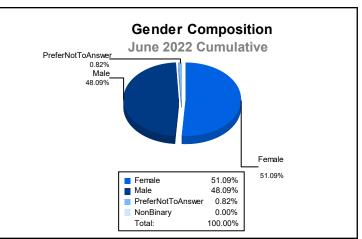
District 415 As of June 2022 Cumulative

Year	New Clubs	Dropped Clubs	Gain/ Loss Clubs	New Members	Charter Members	Reinstate Members	Transfer Members	Total Member Added	Total Members Dropped	Gain/ Loss Members
2017-2018	1	5	-4	30	21	1	2	54	176	-122
2018-2019	2	1	1	29	51	1	2	83	87	-4
2019-2020	3	0	3	31	69	2	3	105	75	30
2020-2021	2	8	-6	24	69	10	4	107	140	-33
2021-2022	0	5	-5	41	13	11	6	71	136	-65
Average	2	4	-2	31	45	5	3	84	123	-39









MBR0065 Page 2 of 2 3/8/2023 9:26:36AM